



THE DELUCA FAMILY

Unofficial Game Guide

by

RedKnight



The DeLuca Family by HopesGaming

Unofficial Game Guide
by
RedKnight

if you downloaded anywhere else then you got screwed up

If you like the game, consider supporting the $\underline{\mbox{Developers}}$



· · CONTENTS • •

1. Introduction	4
2. Characters	5
3. Main Events	13
4. Missions	18
5. Work	22
6. Shopping	23



• • Introduction • •



2

• • CHARACTERS • •

• Main Character •



• The DeLuca Family •

Cordia DeLuca



Age: 49

Birthday: 31 February

Likes: Warm Tea.

Dislikes: Cold Tea.



Luna



Age: 19

Birthday: 12 October

Likes: Gracie, The DeLuca Family, her gun

collection.

Dislikes: The Mysterious Six.

Grace



Age: 18

Birthday: 24 August

Likes: Luna, The DeLuca Family, Antonio,

School and Fashion.

Dislikes: That one teacher who is Boring

and Isabel.



Antonio



Age: 30

Birthday: 01 April

Likes: Isabel, The DeLuca Family, Loyalty

and Power.

Dislikes: The Profaci Family.

Isabel



Age: 29

Birthday: 04 July

Likes: Gracie, The DeLuca Family, her gun

collection.

Dislikes: Boringness.



• The DeLuca Employees •

Wilfred



Age: ??

Birthday: ??

Likes: The DeLuca Family.


Dislikes: Non-DeLuca Families

Lucan





• The Four Serpents •



• Other DeLucas •






• Others •

Mother



Mother





• The Fazio Family •

Giacobbe Fazio



Straffan Fazio





• The Kaskar Family •

Giacobbe Fazio




Jalen Karkar





• Main Events • •

• Prologue •



You start the game with Wilfred, en route to the DeLuca Family estate. On the way, the Consigliere explains the details of your contract and after arriving at the estate you'll meet the members of the DeLuca Family, Gracie, Luna, Antonio, Isabel and Cordia. The player is also shown to their new quarters and given \$ 100 to get started in the new life.

On the next morning Luna will offer to show you the rest of the house:

• No, Thanks

Will skip the house intro and finish the Prologue.

That would be nice: +♥ Luna

That will take you on a tour around the main rooms in the estate, starting by Luna's Room.

- It's a nice room: +♥ Luna
- It's okay
- It's a weird room: Luna

Next room is Gracie's.

- It's not too big
- I don't know
- You're pretty as well: +♥ Luna, +♥ Gracie

The tour then will proceed to Antonio and Isabel's Room, Living Room, Kitchen, Dining Hall and finally Cordia's Study finishing the Prologue.

• Story I: The Dangerous Dinner •



You'll be attending dinner with the DeLucas from now on. At this point some important plot points are presented, Gracie's school and desire to work, Antonio Isabel are having troubles. Moving on, Cordia asks about your stay:

- It's okay: +♥ Cordia
- Confusing: nothing
- Shitty: -♥ Cordia, --♥ Antonio, +♥ Luna

Things get worse, as the conflicts among the Family end the dinner on a bad note. You are also poisoned, but got better.

Now to find the culprit.

- Buy cameras: Morality
- Buy audio recorders: + Morality

• Story II: The Hidden Recorders •

Requirements: Buy Hidden Cameras OR Buy Audio Recorder



Time to plant the devices in the estate, you wait until night and is successful until Luna's room, where things don't go as planned, but the devices are planted nonetheless.



• Story III: The Punishment •

Requirements: Daytime



As punishment for the exploding bathroom incident, the DeLuca sisters are being punished and you are tasked with accompanying them while they are grounded for \$ 300.

You and the sisters are tasked with being locked in a room and wait, over the course of two weeks, you can bond with the ladies.

- Childhood: nothing, loops back.
- Social life: nothing, loops back.
- Relationships: nothing
 - I like you both: +♥Luna, +♥Gracie
 - Be serious: nothing
- Not today: nothing, ends talk
- It's late: nothing, ends talk

After a while, the beach house is attacked, resulting in Luna killing most of the attackers.

- Stay silent: + Morality
- Stop her:
 - Yes: Morality
 - No: + Morality

Despite killing the first wave, you and the sister are now locked inside the room with bad guys up to no good on the outside, until things calm down.

- Go out and check: ++♥ Luna, ++♥ Gracie
- Stay put: + Morality

Turns out Gottardo, The Serpent and other elite DeLuca soldiers took care the baddies and were cleaning up the mess. If you offered to go out, +♥ Four Serpents.

Reward: +\$ 300

• Story IV: The Traitor •

Requirements: Daytime



Antonio has requested your presence in the Boss Room, as it happens, Trino is accused of selling you out and is to be executed.

- Look: +1 Morality
- Look away: nothing

After executing Trino, Antonio will walk away angry and you can talk with Cordia about what just happened.

- He got what he deserved: +1 Morality
- He didn't need to die: nothing

If you went out to protect the girls in the last Story, you'll get ++♥ Cordia.

• Story V: The Proud Fazio •

Requirements: Soldato, Daytime



Representatives of the Fazio Family are vising the manor and your presence is requested at the audience.

In the absence of Lady Cordia, Antonio is representing the DeLuca Family, while Straffan Fazio is requesting payment for his delayed goods. Your presence will soon be noted in the room.



State your name: +1 Calm

• None of your business: +1 Angry

• Who is who?: +1 Crazy

Tension rises in the room until Cordia finally arrives with the Serpent. Wilfred proceeds to shoot Straffan for disrespecting his Lady and Rutilo intervenes to deescalate and retread while they still have their lives.

After the Fazios leave, the Serpent asks you about ideals of honor and integrity:

• They are important: -1 Morality

• I don't think about it: nothing

• They can be a hindrance: +1 Morality

Story VI: The Blizzard Queen

Requirements: Daytime



Lady Cordia is on a meeting with Giacobbe Fazio, regarding the events that happened in the previous Story.

Giacobbe is here to make peace, he offers back payments from previous shipments and reminisces about the past and his origin story with Cordia.

He requests that Cordia do kill his eldest son, and Cordia agrees to it.

• Story VII: Mother? •



You check the recorder in Cordia's Study and catches Cordia, Wilfred and Antonio discussing a recent attack by Straffan Fazio.

After night falls, you sneak in the room to check the contracts left there for any clue on your situation. There's none to be had, but you discover a photo and the info that your Mother was one of the original Four Serpents.

Cordia catches you in the act, but doesn't get angry, instead offers some more insight on her and Rina's past.

• Story VIII: The Kaskar Family •

Requirements: Daytime



This event starts with Mr Kaskar torturing a man who has betrayed him, the man reveals Mr Kaskar's brother ordered his action.

Back with the DeLucas, you go out to meet your friend Jalen and take Luna and Gracie with you. Turns out Jalen is the Capo Bastone of the Kaskar Family.

The four talk at length about you and Jalen's childhood, your contract (that Gracie says mean you're a hostage). Jalen then task you with talking sense into his sister.



Story IX: I'll Protect You

Requirements: Story VIII and The Cave, Daytime



After Fazio's attack, Antonio gathers the DeLuca forces to capture or kill him, including You, Luna, the Capos Caterina and Angelo and the not dead Joey.

The situation complicates when Gracie decides to join in the mission, but is order to stay back by Antonio. The DeLucas are met with resistance by Straffan's forces, and Luna decides to take you to find Straffan.

- Grope Luna's butt (10♥ Luna): nothing
- Don't grope: nothing

At this point, You and Luna find that Gracie ignored Antonio and infiltrated the warehouse with Joey, disarming traps and confusing the soldiers. It takes some persuasion, but Luna sends Gracie to find Antonio.

Luna decides to take on Straffan by herself, and makes a bloody mess of the remaining soldiers:

- Amazing: +2 Morality
- A bit too far: nothing
- Wrong: -2 Morality

After she notices you staring at her bloody soaked state, she breaks down and is almost shot by one of Straffan's. You kill the man, your first kill yet, but the target fled in the confusion.

My Name is Luna

Requirements: Story IX, Noon, Afternoon



Strictly speaking, this is not a story event, but it takes place between the two story events.

Ask Wilfred About Luna: talk to him while he's stationed in the usual post. He will reveal Luna's childhood trauma before she catches you.

Later that day, Luna is trying to get your attention while you pretend to ignore her and it ends with a vigorous groping session:

- Continue groping (10♥ Luna): nothing
- Don't grope: nothing

Meet Luna: check her room the next day, she will reveal the story behind her kidnapping by the Mysterious Six, the other girls she met, her torture and the death of her Father.

Check Recording: check the new entry in the laptop, Gracie tried to convince Luna to let you help her.

Wait for Luna: after three days, meet Luna in her room, she accepts your help as long as you take an oath to her.



• Story X: I Love You My Son •

Requirements: My Name is Luna



After fleeing the battle where most of his soldiers died, Straffan meets his Father and tries to convince him to turn on Cordia. Giacobbe, however, has no choice but to kill his son so he can keep the peace between the families.

Meanwhile, Cordia and Wilfred discuss the events of the conflict with the Fazios and his participation in Straffan's attack.

- End of Line -





Missions

• Main Missions •

The Contract

"I need to get out of this contract – sooner than later. I should gather as much information about the contracts as possible. First step, ask Wilfred."

Talk to Wilfred: he's in his usual spot by Cordia's Office, ask him about contracts.

Search online about contracts: use the laptop in your room.

Read the paperwork: read the Pacificatori Guidelines and Regulations every night upon sleeping, it takes three nights to finish.

Talk to Wilfred again: return to the Consigliere with the newly acquired non-information. He will ask the player to wait for the new Law Book.

Reward: \$ 101

Promotion: Soldato

Requires: Rank 5: Soldato

Get Promoted: to start this event, enter the Work Menu and start the Promotion event.

Talk to Blackie: ask him about the details of the promotion and proceed when ready.

Talk to Wilfred: he wants to talk to you, meet him by Cordia's study at noon or earlier.

Pick up your reward: go to the marked location with Luna to pick the package and deal with the thugs.

- None of your business: +lAngry
- State your name: +1 Calm
- The Tooh Fairy: +1 Crazy

Reward: Promoted to Soldato, Weekly Salary, Soldato Oufit (+15 Threat), \$ 1000.

Can I have this?

Requires: Rank 5: Soldato

Story VIII: the Kaskar Family

Sleep: after completing Story VIII, sleep in your bed, an assassin will come for your, but things end well.

Interrogate the Assassin: there's no much info to be gained from her, but you can pick her destiny.

- Free her
- Do nothing

Sleep: as I happens, you also have no power to choose her destiny, Lady Cordia however agrees to let Eiza to take a contract for the Family in exchange for her life and help with her situation.

• Luna •

Gracie's Gunned Down Jeans

"My first step to gaining the trust of Luna. Luna has ruined Gracie's Jeans and has asked me to get her a new pair."

Talk to Luna: meet her in her room at noon and ask if you can help her with something.

- I'm in: + 🖤 Luna
- I don't want to get involved: ends quest

Find Gracie's Jeans: enter her room at evening while she's dancing and learn the brand of her deceased jeans.

Buy Jeans: there are two options in the laptop: one for \$ 100 and one for \$ 250.

Return to Luna: give her the jeans you bought.

- I did you for you: + Luna.
- I just wanted to help: nothing.

Reward: Luna Hug, + Luna.



Explosive-carrying Molesting Bees

Requires: Story III: The Punishment

Meet Luna: she's in her usual spot at noon, ask if she's going out.

Slay bees: protect your waifu from molesting insects. Turns out bees make good wingmen.

- That made her hate you?: +♥ Luna, loop back
- Ask about Mysterious Six: nothing, loops back
- Do you hate her?: nothing, loops back
- Change subject: nothing, ends talk.

Tickle Luna:

- Stop tickling: nothing
- Go further: - ♥ Luna
- Be more daring (9♥ Luna): +♥ Luna

Reward: + V Luna

Luna's Knife Knife

Requires: Explosive-carrying Molesting Bees

"I need to get back a knife, which seems to be no ordinary knife, but a 'knife-knife'... Luna told me Wilfred took it."

Talk to Luna: meet her at noon in her room, ask why she's troubled.

Ask about the Knife: talk to Wilfred about it. He will the player a future favor in exchange for it:

- Take the deal: +1 Knife
- Refuse the deal: 0 Knives

Return to Luna: turn in the quest, if you got the knife there will be extra dialogue and groping, otherwise she will just move on.

- The Knife means a lot to you: ++♥ Luna
- I like helping pretty girls: +♥ Luna
- Not reason: nothing
- Relax, you're doing fine: + Luna
- Grope her butt: - 🖤 Luna
- Touch her butt (9♥ Luna): loops back

Reward: + Luna if you returned the Knife.

Femme Fatale

Requirements: Luna's Knife Knife

"I wonder what that was all about? I should check the hidden recorders."

Watch TV: enter the living room in the afternoon, the sisters will ask you to watch a movie with them.

Check recording: use the laptop to check on the recorder you bought in Story II.

Talk to Luna: ask her about what happened in the living room.

- Touch necklace (9♥ Luna): +♥ Luna
- Everybody loves hugs: Una
- No more surprise hugs: nothing

Buy High Heels: they \$ 400, buy a pair and wait for the delivery

Talk to Luna: go back to her and ask her to try the shoes.

Talk to Isabel: ask Isabel for help, she's in her room in the evening.

Return to Luna: ask her about the training at noon in her room.

Reward: + > Luna

The Cave

Requires: Noon, Afternoon, Femme Fatale

Wait: just wait for one week, Luna will show in your room at afternoon.

Go on a date: take Luna to a date, with her new clothes.

- How you like the date?
- Why are you bad at compliments?
- Are those clothes bought by Isabel?
 - Prove it (10♥ Luna)
 - How would I know?

Continue Date: follow Luna outside and make her happy.

- End of Line -



• Gracie •

Dancing with a DeLuca

"I need to learn the basics of ballet before I can practice dance with Gracie. I'm only doing this to win her trust..."

Talk to Gracie: meet her in the Living Room, afternoon and ask if she needs help.

Learn about ballet: search about it with your laptop and read at night, it takes two nights to finish it.

Dance with Gracie: meet her while she's dancing in the afternoon.

Reward: + Gracie

Friends!

Requires: Story III: The Punishment

Talk to Gracie: meet her in her room in the afternoon to fulfil your promise. Ask her about the three options.

Analise: carefully ponder on the data gathered in the previous interactions.

It's All About The Intent

Requires: It's All About The Intent

Meet Gracie: talk to her in her bedroom at night, ask to hangout with her.

Town Time

Requires: It's all about the intent

Talk to Gracie: she's in her bedroom at afternoon as usual, ask to hang out with her.

• Dance: +♥ Gracie

Don't dance: nothing

Keep talking: ask Gracie about school and friends then proceed when all questions are finished.

Reward: Gracie Kiss

The Friends Of My Friend Are My Friends?

Requires: Town Time

Talk to Gracie: return to her at afternoon and ask about school, then take her to hang out with her new friends.

You'll always have me: nothing

• Touch thigh (6♥ Gracie): +♥ Gracie

The Magic Touch!

Requires: Town Time

"Gracie is trying to learn about the more intimate side of life. Have to help her. And observe, of course."

Talk to Gracie: you'll find her in her room at afternoon, ask about her trip.

Check recordings: use the laptop and check the audio/video feed of her room.

Check back the recording: wait 3 days and try the laptop again.

Talk to Gracie: ask her about the movie.

Check recording: wait yet another 3 days and check the video.

Check recording again: wait yet another 3 days and check the video.

Talk to Gracie: ask her about the movie again in the afternoon.

Dancing Clothes

Requires: The Magic Touch!

"Gracie wants me to get a dancing outfit so I am going to buy myself a dance outfit. This is so troublesome..."

Talk to Gracie: ask her about new dances in the evening while she's practicing.

Buy Dancing Clothes: they cost \$ 400, buy from the laptop and wait for Wilfred to deliver it.



Dance: meet Gracie at evenging and dance with her:

- Grope breast(+♥ Gracie): nothing
- Stop? nothing

Feelings?

Requires: Dancing Clothes

Watch movies: talk to Gracie in her room at night, then watch the moves and lewd her.

- End of Line -

• Isabel •

Drinking With A DeLuca

"Isabel Wants me to get her some wine. Shouldn't be that hard."

Talk to Isabel: check on her at night while she's watching TV.

Acquire wine: use the laptop to buy wine for \$ 60, it will arrive the next morning.

Return to Isabel: meet her at night and have a drink with her.

Buy a better wine: this time the wine bottles costs \$ 150, buy and bring it back to Isabel.

- You don't owe me anything: + Isabel
- **\$ 150:** +\$ 150
- \$ **450**: +\$ 450
- \$ 100 000!: ++ Isabel

Reward: ++ Isabel

A Bottle For A Bottle

Requires: Story III: The Punishment

"I need to ask Wilfred about his wine collection. Hopefully, he will lend me a bottle without too much of a hassle."

Talk to Isabel: meet her at night in the living room and offer help.

Ask Wilfred about wine: in his usual spot, he will promise the wine bottle in exchange for a mission.

Steal wine: complete the mission from Wilfred's work board, you'll need 50 stealth and be at evening.

Drink with Isabel: give her the bottle at night and drink it with her

- Turn head:
 - Use tongue (5♥ Isabel): nothing
 - Stop kissing: nothing
- Stop it:

Reward: \$ 1501

- End of Line -

Other Events

Bathroom

On Day 4, Luna and Grace decided to paint their bathroom with pink paint and explosives. unfortunately for them they now lack a bathroom. Fortunately for you, they now have to use your door-less bathroom.



• • Work • •

N	Class	Name	Requirement	\$	XP	Reward			
Stealth									
1	Е	Theft: Nimble Fingers	Rank l	15-25	5-15	- 1			
2	Е	Shadow: Snooping Bonans	ping Bonans Rank 3, Night 60-75 25-35						
3	D	Shadow: The New Politician	Rank 5	100-150	40-60	-			
Guard									
1	Е	Guarding Harassment	Rank 2	30-35	15-25	-			
2	D	Escorting: The Tour Guide	Rank 6	130-160	60-80	- 11			
Combat									
1	Е	Fight: Tavern Troubles	Rank 2	35-45	20-30				
2	D	Fight: The Violent Cupid	Rank 7	160-200	100-120	- 1			
3	D	Combat: Welcome to the Big Leagues	Rank 9, Night	260-350	200-250				
Other									
1	D	The King Of The Wines	50 Stealth	1500	300	Wine Bottle			



• • SHOPPING • •

		Accessories					
Item	Price	Description	ATK	DEF	STH	THR	
Kitchen Knife	\$ 20	The Kitchen Knife is an ordinary kitchen knife. It's sharp.	3	0	0	3	
Tactical Knife	\$ 110	The Tactical Knife is originally designed for multipurpose use. This one, however, is only made for combat.	8	0	0	8	
Weapons							
Crowbar	\$ 70	A normal crowbar.	5	0	0	2	
Spike Bat	\$ 150	A baseball bat with spikes.	10	0	0	5	
Glock 18	\$ 500	The Glock 18 is a fully automatic pistol. It's said that the Glock was to meet requirement of the EKO Cobra, an Austrian anti-terrorist unit.	22	0	-20	15	
Soldato Stardard	<mark>\$</mark> 600	A Soldato favorite. Custom made for the DeLuca new soldiers.	35	0	-20	25	
Head							
Black Beanie	\$ 70	A black beanie. May not be the most threatening or image defining piece of cloth, but it does make you harder to spot at night	0	0	5	0	
Biker Helmet	\$ 100	A normal biker helmet	0	10	0	0	
Legs							
Black Pants	\$ 100	A black pant. May not be the most threatening or image defining piece of cloth, but it does make you harder to spot at night.	0	0	10	0	
Yellow Pants	\$ 100	A pair of yellow pants with the DeLuca Sigil. A simple piece of cloth, but the DeLuca sigil will always bring fear.	0	0	-5	15	
		Body					
Black Jacket	\$ 170	A black jacket. May not be the most threatening or image defining piece of cloth, but it does make you harder to spot at night.	0	0	15	0	
Yellow Jacket	\$ 170	A yellow jacket with the DeLuca Sigil. A simple piece of cloth, but the DeLuca sigil will always bring fear.	0	0	-5	15	
Long Coat	\$ 270	A simple long coat. Handy when doing night times when you want to be left alone	0	0	25	5	
Chest							
Bulletproof Vest	\$ 300	A standard bulletproof vest. It will protect you from small arms.	0	30	0	0	



Laptop Items						
Item	Price	ATK	DEF	STH	THR	
The Art of the Shadow V1	\$ 100	0	0	+5	0	
The Art of the Shadow V2	\$ 500	0	0	+10	0	
The Art of the Shadow V3	\$ 1000	0	0	+15	0	
First Strike Means no Gripe V1	\$ 100	+5	0	0	0	
First Strike Means no Gripe V2	\$ 500	+10	0	0	0	
First Strike Means no Gripe V3	\$ 1000	+15	0	0	0	
How to Survive in a World of Injustice! V1	\$ 100	0	+5	0	0	
How to Survive in a World of Injustice! V2	\$ 500	0	+10	0	0	
How to Survive in a World of Injustice! V3	\$ 1000	0	+15	0	0	
You got a Problem Bruh? V1	\$ 100	0	0	0	+5	
You got a Problem Bruh? V2	\$ 500	0	0	0	+10	
You got a Problem Bruh? V3	\$ 1000	0	0	0	+15	